MAXIBLUE®





PERFORMANCE

■ 3) 21dba

MAX FLOW	MAX HEAD	MAX LIFT
3.7 G/ HOUR	23 FEET	16.5 FEET

Designed for high humidity environments and with high performance, the MaxiBlue® is ideally suited for mid range air conditioning systems. Its exceptional reliability is backed by a multi year warranty and with class leading performance/suction lift, the MaxiBlue® is ideal for installations in environments that are both demanding and expensive to access for maintenance.

SENSING OPTION

MAXIBLUE® pump available with:

RESERVOIR	Drainstik® Sensor	TEMPERATURE SENSOR
110 V - X87-711	110 V - X87-712	110V -X87-713
208V-230V - X87-721	208V-230V - X87-722	208V-230V - X87-723



NO COMPLEX

BLUEDIAMOND® technology can deal with the variable outputs of condensate without the need for additional sensors or overly complex performance settings.



NO WIRELESS CONNECTIONS

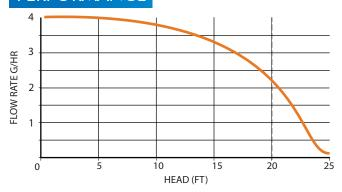
Plug in and wireless connections to review pump history or run times before premature failures are not needed due to proven inherently reliable RD technology.

DISCHARGE PIPE RUN



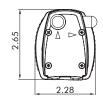


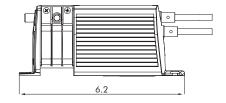
PERFORMANCE



DIMENSIONS (")







V (VERTICAL)	H (HORIZONTAL)
25 FT	0 FT
20 FT	20 FT
16 FT	30 FT
9 FT	50 FT
3 FT	70 FT

The MAXIBLUE® can be mounted in any orientation up to 16.5FT away from the A.C unit.