# SYSTXCCITC01-C, SYSTXCCWIC01-B, SYSTXCCICF01-B, SYSTXCCWIF01-B Infinity® System Control



# **Installation Quick Start Guide**

Prease review full instllation instructions before installing this product.

### **Safety Considerations**

This instruction covers installation of the Infinity System Control only. Physical installation instructions for the indoor and outdoor equipment, and accessories are provided with each unit.

## **Mounting Infinity System Control**

Mount the backplate on the wall. Connect wires to connector in backplate. See Fig. 1, Fig. 2, and Fig. 3 for typical examples of the Infinity System Control to the indoor and outdoor equipment connections. Position the bottom of the control in the backplate. Snap the top of the unit firmly to the backplate.

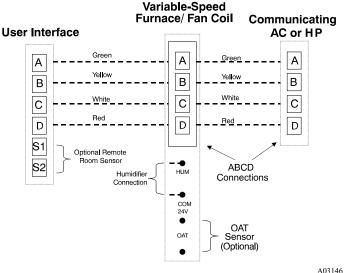


Fig. 1 - Four-Wire Connection Diagram

Furnace/Fan Coil **User Interface** В В ABCD С С Connection D D S1 1-Spd. Optional Remote Non-Communicating S2 AC Humidifier OAT Sensor

Variable-Speed

Fig. 2 – Connection Diagram for Furnace or FE Fan Coil w/1-Stage AC

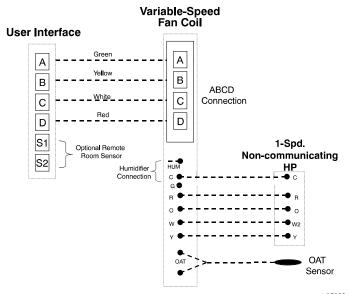


Fig. 3 – Connection Diagram for FE Fan Coil with Non-Communicating 1-Stage HP

#### **Power Up Sequence**

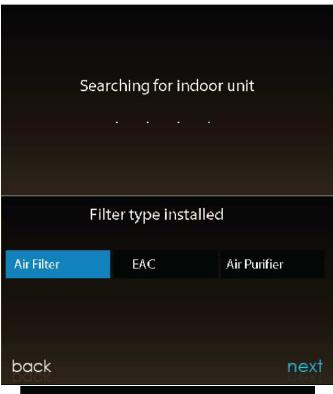




Fig. 4 – Power Up Sequence

A13271

#### Training

My Learning Center is your central location for professional residential HVAC training resources that help strengthen careers and businesses. We believe in providing high quality learning experiences both online and in the classroom.

Access My Learning Center with your HVACpartners credentials at www.mlctraining.com. Please contact us a mylearning@carrier.com with questions.

This section addresses initial power up (or commissioning) of a new

Infinity System Control. The User Interface will communicate and

Fig. 4 shows an example of screens for the power up sequence. Exact screens will be dependent on actual system installations. The first screen addresses the indoor equipment. Follow the prompts on the subsequent

NOTE: Refer to full installation instructions if equipment cannot be

identify all Infinity components in the system.

screens until presented with the summary screen.

found.

Edition Date: 08/21